innodisk

White Paper

Using Innodisk's iCell Technology To Prevent Data Loss in SSDs



Introduction

Triggering DRAM Buffer to Flash Data Transfer during Sudden Power Outage

This white paper presents Innodisk's iCell Technology's solution for data loss during sudden power failure. Through the use of capacitors, voltage detectors and buffer management, data stored in volatile DRAM is sent to flash storage before total power loss to a system. iCell Technology finds use in a variety of applications in the IPC industry where backup power is not always available.

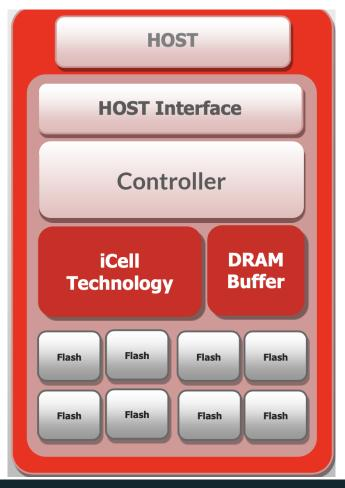


How Innodisk's iCell Technology prevents SSD data loss

SSDs apply DRAM buffering during operations. This makes I/O operations faster and more efficient. iCell Technology takes this architecture a step further by engineering several capacitors on the IC board to provide power buffering after sudden power outage. The capacitors deliver an instantaneous charge after voltage detectors in the circuitry detect a sudden change from regular 5V to low voltage.

Under normal operating conditions – while power supply remains constant – user data (including data in the DRAM buffer) can be written to flash storage. In the case of sudden power failure, there is a potential for data in the buffer to be lost.

iCell Technology, when abnormal power-off occurs, can detect the lower voltage caused by the sudden power shut-off and sends feedback to the SSD controller. Once the SSD controller receives this feedback signal, the SSD firmware triggers a mechanism to write the data into the flash storage. As a result, iCell is able to provide power during power outage, preventing any data loss from happening.

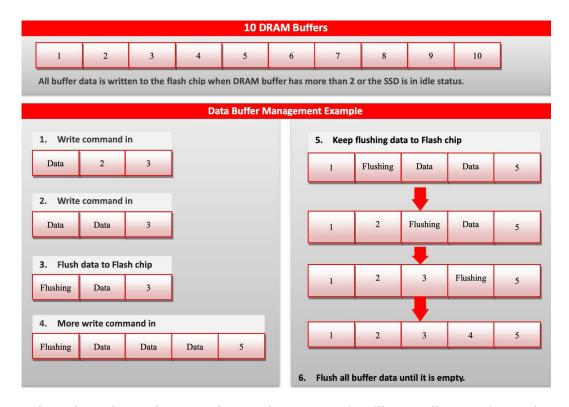


Innodisk's iCell Technology Architecture

Application

Data Buffer Management

iCell Technology contains 10 DRAM buffers for write command. Each buffer has a 128KB capacity. When a host writes data to an SSD, the data is written to the DRAM buffer first. The data is handled on a first in, first out basis

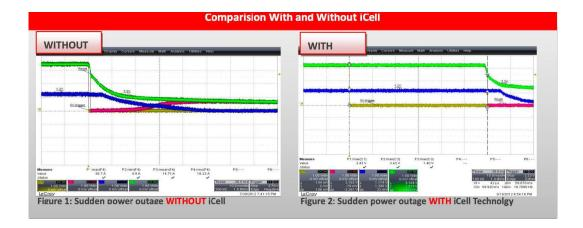


When the voltage detector detects low power, it will stop all operations. The SSD will go into an abnormal power down status. The SSD then writes all data in the DRAM buffer to flash storage. iCell Technology can write up to 15MB of data to flash storage in 60ms.

Testing Data

The image below shows data captured from an SSD without iCell Technology during a power outage. Residual power in the system is only around 2ms. Data cannot be written to flash storage before total power loss.

Figure 1 shows data being captured from an SSD with iCell Technology during a sudden power outage. Residual power available to the SSD is around 60ms. The SSD writes 15MB of data to flash within 60ms.



Conclusion

The captured data from Figure 2 above clearly illustrates the benefit gained from using iCell Technology with SSDs. An increase of 60ms of system power allows the controller to flush data from DRAM to flash storage. iCell Technology offers a valuable data protection mechanism for the solid-state drive industry. Using capacitors with voltage detectors ensures instant, reliable and total transfer of buffer data to flash storage. On top of that, iCell's sophisticated data buffer management guarantees all buffer data is flushed to the flash chip before total power loss.

Innodisk Corporation

5F., NO. 237, Sec. 1, Datong Rd., Xizhi Dist., New Tapei City, 221, Taiwan

Tel: +886-2-7703-3000 Fax: +886-2-7703-3555 E-Mail: sales@Innodisk.com



Copyright © Jul 2022 Innodisk Corporation. All rights reserved. Innodisk is a trademark of Innodisk Corporation, registered in the United States and other countries. Other brand names mentioned herein are for identification purposes only and may be the trademarks of their respective owner(s).