Innodisk Corporate

Investor Conference

(Symbol: 5289)

Randy Chien

Chairman

2022.09.21












Disclaimer



This file and the financial information and forecast information are based on information obtained by the company from internal and external sources. The actual operating results and financial conditions of the company may differ from these predictive sets of information due to various uncontrollable factors.

The viewpoints in this file reflects the company's opinion on the future by the current date. If there are any changes or adjustment in the future, the company is not responsible for notifying the reader or updating the content.


Agenda

- Company Profile and Overview
- Market Trend and Activities
- Market Focus and Product Strategy
- Environment, Social, Governance
- Financial information
- Q & A



Company Profile and Overview





2005 Founded

Revenue NT\$10.19B

Capital NT\$827M

EP5 NT\$18.94

Patents 158 (+10)

Customers 3,700+

Worldwide Operation



innodisk



Total Employees: 757 (Taiwan 645, Overseas 112)

YI-LAN RD & Manufacturing Center















February 19th ,2022_Ground-Breaking Ceremony





















To Be Completed: 2023 Q4

HQ Expansion





Floor	~2021	Expansion 2022
17F		+1,650 m ² (Aetina)
7F		+3,300 m ²
5F	3,300 m ²	
4F	3,300 m ²	
3F	3,300 m ²	

Quality, Our Top Priority



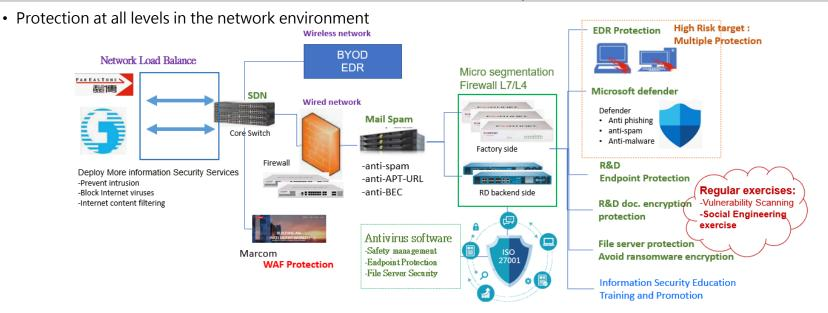


Network Security & Zero Trust Protection





- The zero-trust information security protection and continuously invests resources and manpower to ensure the safety, stability and uninterrupted service of the company's operations
- Integrate the objective results of 3rd party verification and threat intelligence, conduct risk analysis, and further strengthen the information security management system
- Verification from 3rd party has remained at the A-level since 2022Q1



Partnership and Awards





2016 - 2019Official Intel® IoT Solution Partner



2019Official partner of Azure Sphere

No. 1 Global Industrial Grade SSD 2018-2022

Gartner

Top 9 DRAM Module Suppliers **2022** (2018-2021 Top 10)



Top 35 International Taiwanese Brand 2018 - 2021

Interbrand





2021 InnoAGE™ SSD



2020 3.5" Fire Shield SSD2021 InnoAGE™ SSD

Market Trend and Activities



From IPC to AI New Era, The Key to The Industry Growth

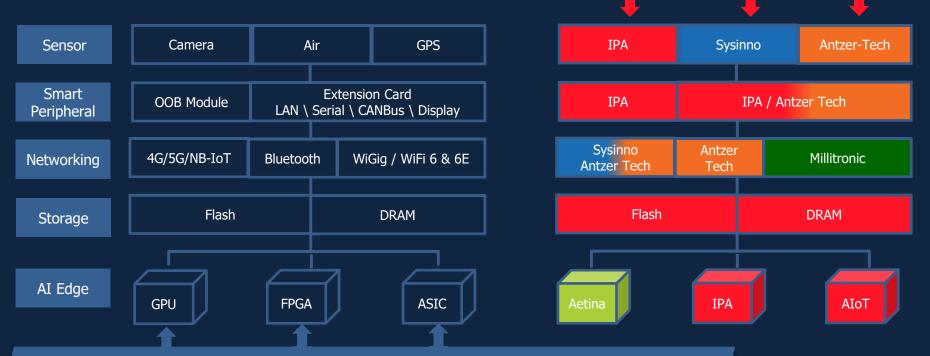


Heterogeneous AI SW & HW Platform



AI Software Platform

(Device Management , Data Security & Management , AI Model Management, AI Model Zoo)



AI Hardware Platform

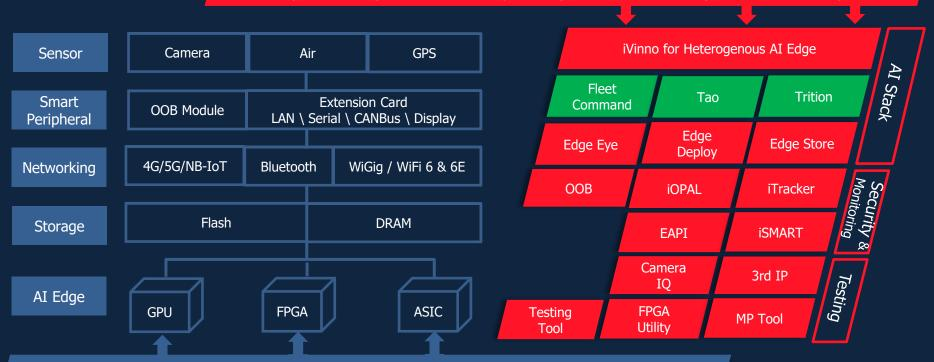
(Heterogenous AI Platform)

Heterogeneous AI SW & HW Platform



AI Software Platform

(Device Management , Data Security & Management , AI Model Management, AI Model Zoo)

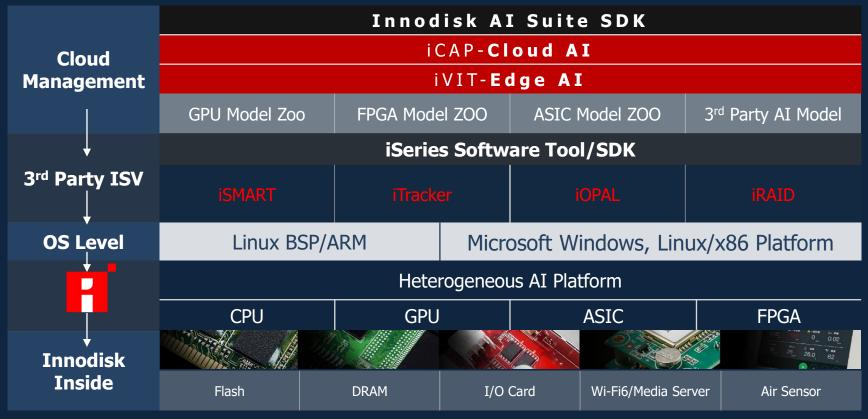


AI Hardware Platform

(Heterogenous AI Platform)

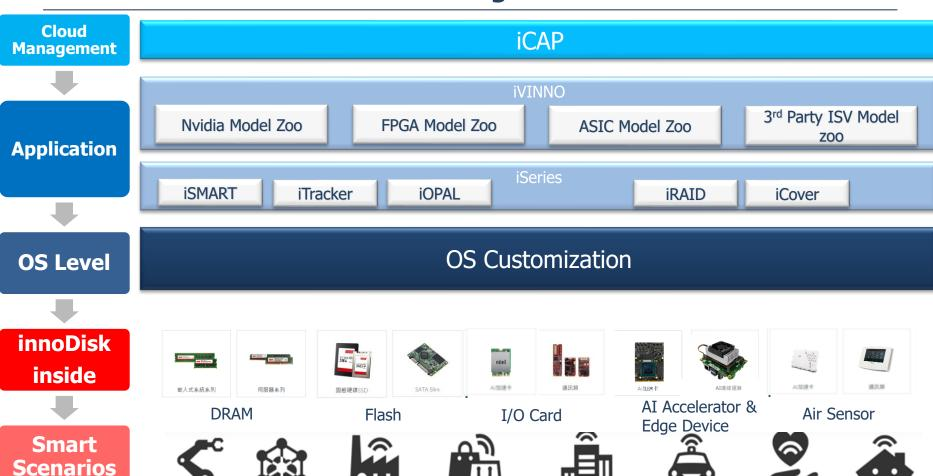
Innodisk AI Solution Framework





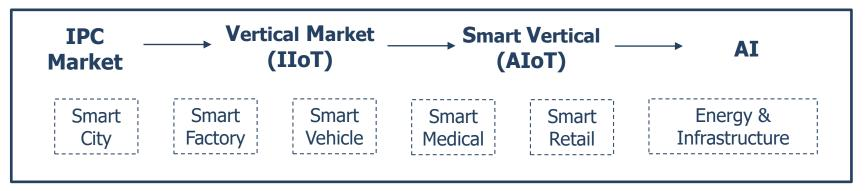


Innodisk AI SW+HW Integrated Architecture



SW/HW + Remote + Security = AI Realization







#1.SW/HW Integration





#2.Remote Management





#3.Data Security





Immovation Day

物聯創新 進化AI

TICC 台北國際會議中心

2022/8/23

innodisk



AI X Innovation

Focusing on 4 AI Topics:

Product and Trend Innovation, Technology Innovation, Application Innovation, and Business Innovation



Elite keynote speakers: Innodisk, Aetina, Antzer tech, ASUS IoT, Intel, Microsoft, Millitronic, NVIDIA, Sysinno

The **Innovation Day** has attracted more than **500** audiences, with nearly **700** online audiences watching the live stream



Event Recap



The venue was crowded with hundreds of audiences, expecting to learn from the industry experts.

Market Focus and Product Strategy



Applications and Technologies



















Innodisk Industrial-leading SSD Solutions

New Generation for High Performance Industrial SSD PCIe The most
Completed
Industrial
Solutions
SATA

Longevity
Support
for
Legacy Product
PATA

Develop
Industrial
Product for
Niche Market
SD/USB

Complete Storage Solutions

Outstanding Technologies



Multi-level PLP (Power-Loss -Protection)



Features for Vertical Markets



Longevity Support



Combination with Public & Private Cloud



Optimized
Firmware for
Industrial
Applications



Data Security & Integrity





Server











Every Application








- Reliability and Speed for Low Latency Edge Data Processing
 - Support Wide Temp. -40'C~85'C & FW customization





innodisk

- Ultra Performance: 6600/5300 MB/s
- High Capacity: 4TB (M.2)/ 16TB (U.2)



innodisk

- Innodisk's Exclusive Recovery Technology
 - Remote OS Recovery and OOB capability
 - One-Click and Autonomous Recovery



Leading for Industrial DRAM Memory













Industrial Grade DDR5 DRAM Module





First-to-market DDR5 industrial push system performance to limit

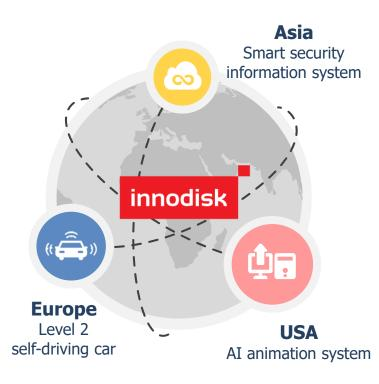


Verified by hundreds of customers expect to bring good revenue in 2023



Upgrade anti-sulfuration features protecting module from corrosion

Global success stories



Ultra Temperature DRAM Module





First-of-its-kind DRAM module beats the heat up to 125°C

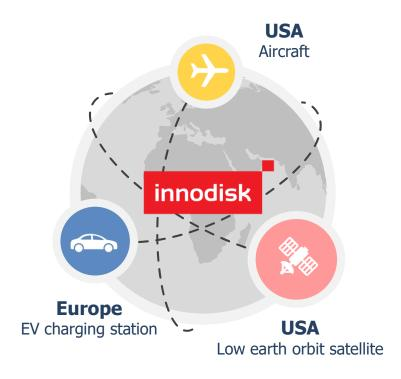


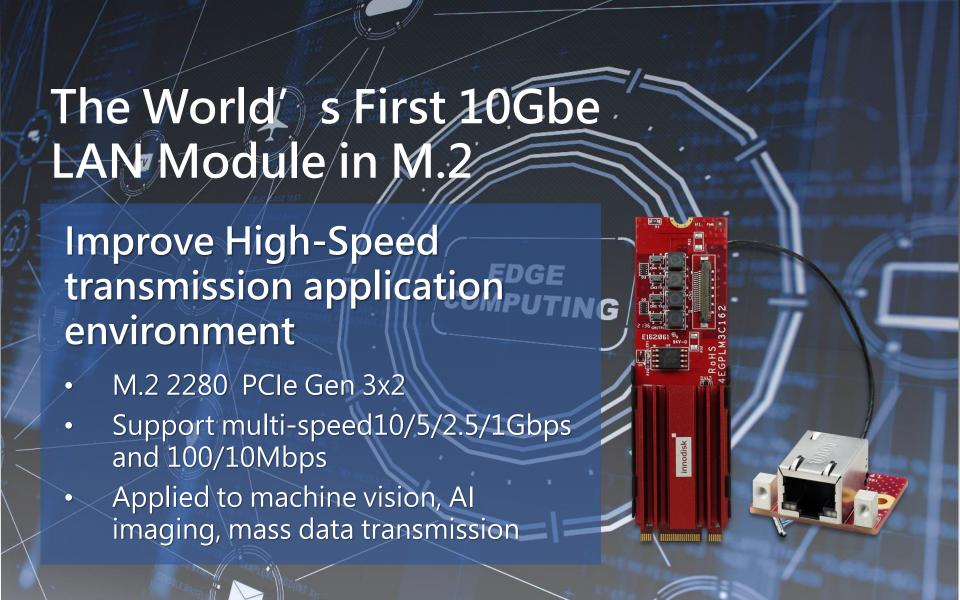
Certified by USA MIL-STD-810G thermal shock & vibration test



Won two international awards in 2022
-Germany Embedded World: Best-in-Show Award
-USA Flash Memory Summit: Most Innovation Memory Technology

Global success stories

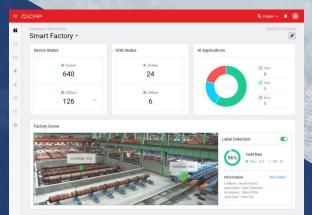






WICAP

Al Software & Cloud Platform



Al platform information

Al Data Analysis and Visualization

Model deployment and management

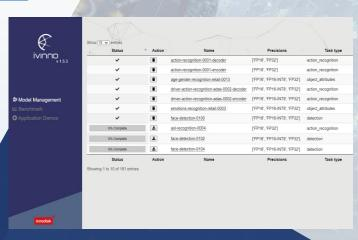
Model training and optimization

Cloud AI

Rapid deployment of AI tools

Support heterogeneous platform AI operations

Al benchmark performance test



Edge Al

Environment, Social, Governance



The Way to Sustainability



2012

ISO14001 Environment Management System QC080000 Hazardous Substance Process Management System

2015

First Edition of Sustainability Report

2019

ISO45001 Occupational Health and Safety Management System

• 2021

ISO14064-1 Greenhouse Gas Emissions

• 2022

First time certified Sustainability Report by third party Task Force on Climate-Related Financial Disclosures | TCFD

Our Commit to Sustainability





- **2%** YoY from 2022.
- Yilan R&D and Manufacturing Center obtained the **Green Building** Certification



Hours



- Development Office and the CSO role to declare our commitment to ESG.
- Implementing **TCFD** in climate related risk management and sustainable management.
- Join the Advocacy Group

Cultivate and give back to the local community.

Our Achievements to Sustainability

48.36 Tons 581 Students **Environment Protections** Social Engagements

Local Procurement

96.61 % 95,000 Renewable Energy





Our Sustainable Development Goals

2025

Install solar panels and reach up to 320,046 kWh in 2025 Adding rainwater recycling facilities.

Waste and greenhouse gas emissions reduced YoY by 5%.



Strong Support for the Medical

To be the guardian to secure the health of local resident.



Future Education - Taiwan100

Innodisk Foundation is Awarded The most Creative and Effective Education Project

2050



Develop low energy consumption and environmentally friendly products.
Achieve carbon neutrality.
Continue to conduct environmental protection.

Initiative: Innodisk Driving Change



Make Change and Influence to Different Stakeholders



E: 20 Days of Green Life



S: E/E Generation

Devotion to Campus Talent Nurturing - ATCC

"innodisk provide those students one of the very early looks into enterprise and shaping business thinking"



ATCC The

The Biggest Campus Competition in TW

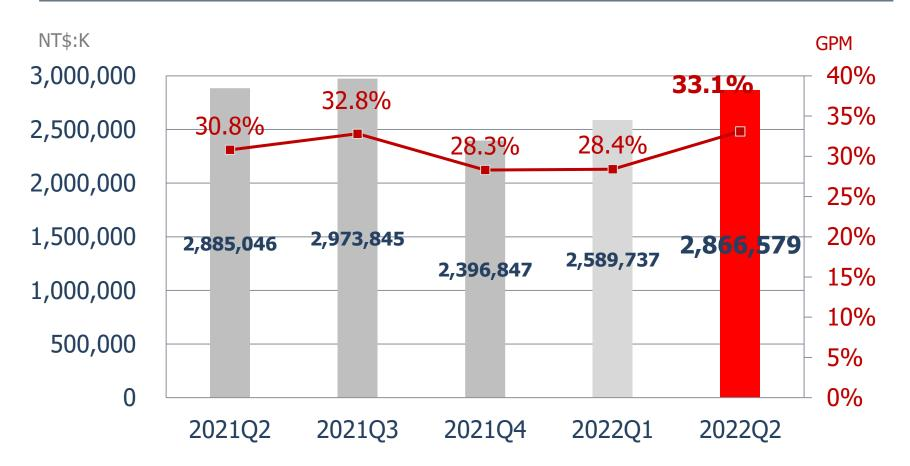
2,000+ College Students participation

Financial information



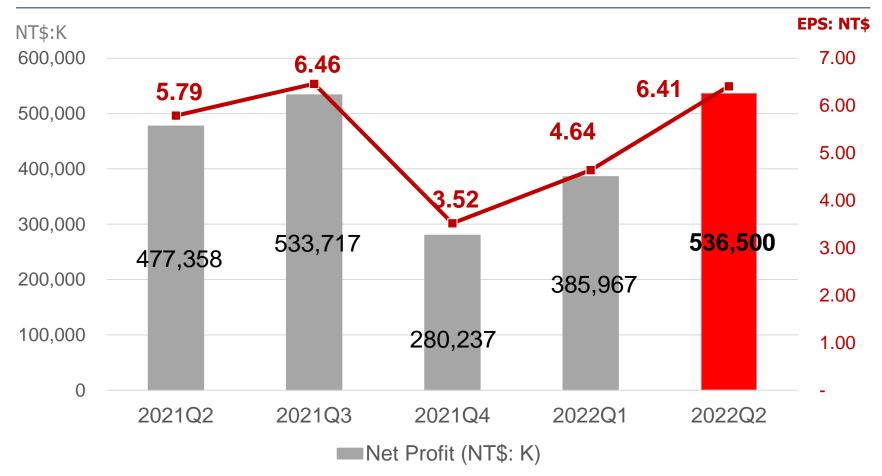
Revenues and GPM over last 5 quarters





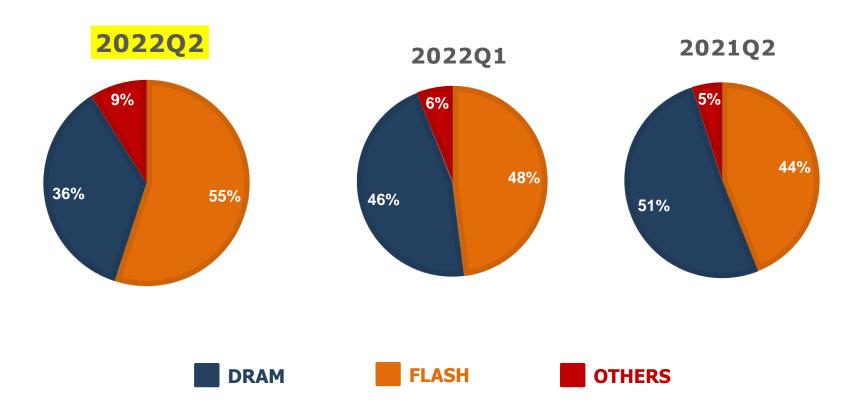
Net Profits and EPS over last 5 quarters





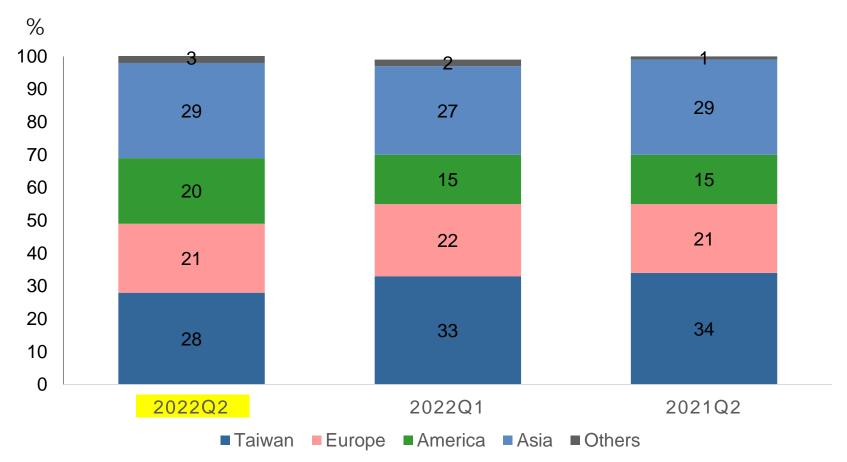
Revenue Breakdown by Product Lines





Revenue Breakdown by Regions





Copyright © 2018 Innodisk Corporation

Quarterly Income Statement



	2022Q2	2022Q1	QoQ	2021Q2	YoY
Revenues	2,866,579	2,589,737	10.7%	2,885,046	-0.6%
Cost of good sold	1,919,077	1,854,330	3.5%	1,996,896	-3.9%
Gross profit	947,502	735,407	28.8%	888,150	6.7%
Operation expenses	345,875	312,858	10.6%	271,547	27.4%
Operation profits	601,627	422,549	42.4%	616,603	-2.4%
Non-operating income and expenses	79,074	65,321	21.1%	-8,372	-
Profit before tax	680,701	487,870	39.5%	608,231	11.9%
Income tax expense	133,150	98,494	35.2%	125,022	6.5%
Net profits	547,551	389,376	40.6%	483,209	13.3%
Non-controlling interests	11,051	3,409	224.2%	5,851	88.9%
Net profit attributable to parent company	536,500	385,967	39.0%	477,358	12.4%
EPS	6.41	4.64		5.79	
Gross margin	33.1%	28.4%		30.8%	
Operating margin	21.0%	16.3%		21.4%	
Net profit rate	19.1%	15.0%		16.7%	

Q & A



innodisk

Innodisk Corporation







